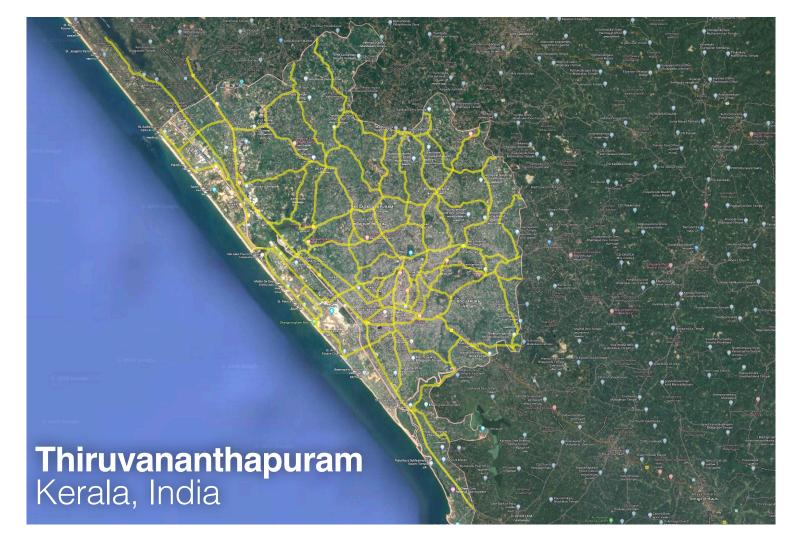
A proposal for a

Privately-financed Public Transit Podway for Thiruvananthapuram, Kerala, India

291 km network with 29,530 pods and 1,177 stops serving 90% of population within a 5 min. walk.

High capacity · High speed · Nonstop · 24/7 Sustainable · Zero Wait · Door-to-door · Resilient



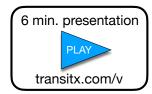


Podway Proposal

Hello.

We propose to build and operate a privately-financed public transit podway that eliminates issues with **traffic congestion**, **parking**, **pollution**, **and safety**.

Please watch a 6-minute presentation at transitx.com/v



A podway is a fleet of automated electric vehicles (pods) for passengers and freight on a micro-guideway providing equitable public transportation to replace cars, buses, trains, and trucks.

Privately Financed

No government funding, subsidies, guarantees or special tax incentives are necessary. The system is very low cost so revenue from fares, freight, and advertising makes it profitable.

Equitable fares

The majority of fares are regulated based on a formula that assures equitable fares. A shared trip is 3.33 INR per km (US\$0.05/km), and the price of a typical 9 km trip is 28.93 INR (US\$0.40).

Jobs and Workforce Development

The project will create 27,655 local construction/manufacturing jobs, directly employ 32,500 workers, and create 598,464 jobs from secondary effects. Transportation workers who get displaced are given priority. We welcome labor unions.

Eliminates traffic congestion

A podway provides over 40,000 passenger seats per hour — more capacity than a 20 lane highway. In the space of one parked car, a pod stop provides 2,000 boardings per hour.

Green and Walkable

A podway removes vehicular traffic from roads, enabling streets to transition into green and pedestrian-friendly spaces.

Disease and Health

The system prevents the spread of diseases, makes healthcare facilities easily accessible, and encourages walking.

Zero Footprint

A podway has no dedicated footprint — pods travel above roads. Existing utility lines can be relocated within the guideway. Pod stops fit within a single car parking space.

Faster commutes

Pods travel non-stop at 72 kph (45 mph) so trips are 3 times faster than a car within cities — increasing access to jobs and workers.

















Eliminates pollution: Air, Sound, Light, Water

Pods are quiet, efficient and have zero emissions. Pods offer less visual impact than the existing roads and vehicles. Pods don't have headlights and podways do not need to be lit.

Sustainable and Efficient

Pods achieve over 20 times the efficiency of electric cars. Renewable energy provide 100% of system's energy. Expected 77% reduction in green house gas (GHG) emissions from transportation.

Resiliency

System continues to operate through flooding, earthquakes, snow/ ice, high winds, blackouts, demonstrations, and heat waves.

Economic Development & Societal Benefits

A podway has positive impacts on education, food security, healthcare access, agriculture, tourism, and reduces poverty and homelessness. The median income would increase by 355%.

Safety

Podways are orders of magnitude safer than roadways, and would eliminate 7,603 road-related injuries and 76 deaths annually.

Fear, Harassment, Race, Justice, Corruption

Podways eliminate dangers and fears from operating motor vehicles, including traffic stops, road-rage, and impaired driving. Any border crossings can be made efficient in both time and cost.

More Public Transit & Fewer Cars

Pods provide the convenience and privacy that people value in cars, without their negative impacts. A podway combines the best features of mass transit and personal cars.

Minimal Disruption from Construction

Construction is not disruptive and takes 12 months.

Bonded, Guaranteed and Proven

The project's turnkey contracts are with large, established firms. Projects are fully bonded and service levels are guaranteed. Our partners have built and operated fully automated transit systems. The core concept is similar to systems that have been operating safely for 40 years.

Revenue Generator

Rights-of-way owners receive a 5% toll share on revenue which is expected to be US\$40,999,740 per year.

Lowest Risk

A podway provides a compelling benefits with much less risk than alternative options for transportation.



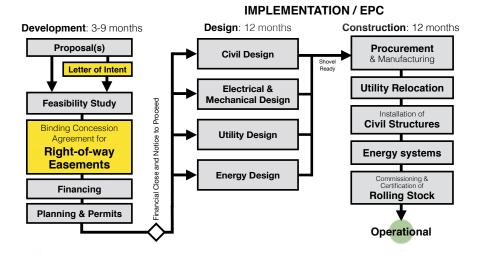












Financial Viability

The project cost is US\$1,764,780,000 (127,064,400,000 INR) (\$1,046 per capita, \$6.1M per km) and expected daily ridership of 3,872,597 (77% mode share) after 4 years with breakeven at 46% (1,786,022 trips per day). Project has a 6.3 year payback period, gross margin of 64%, estimated 2% Equity IRR at year 5, and 65% cost to value. These numbers make the project financially attractive for private investment. A pro-forma and feasibility study is available.

Next Steps

To move forward with a project, we need a letter of intent to enter into a long-term agreement for rights-of-way easements. Example letters and agreements at: transitx.com/process

More information including presentations, documents, and links to related proposals at transitx.com/India.


The Podway Handbook answers many questions about our service, the company, the system, and the way we address: congestion, parking, road safety, pedestrian safety, accessibility, sustainability, fares, renewable energy & storage, construction, aesthetics, operations, economic development, quality of service, security, station footprint, equitability, carbon footprint, transit integration, resiliency, reliability, rights-of-way, and open space.

A 100+ page custom feasibility study and ridership-revenue study is available under a non-disclosure agreement. Contact us at hello@transitx.com. We look forward to answering your questions and moving forward on a project.

Sincerely,



CONFIDE Request from <u>hell</u>	
CONFIDE	ouronsitX.COM
hell	O@Trans.
unct from nem	y purposes.
Request	
Podway Project F	easibility Study
i odway i i ojeot i	cubibility otday
For lenders and equity investors to co	aduct due diligence and analyze
business, financial, and	
Executive SummaryPage 1	
Chapters	
1. PROJECT OVERVIEW	
2. MARKET7	
3. FARES14	
4. RIDERSHIP16	
5. FINANCIALS18	
6. RIGHTS-OF-WAY	
7. ENVIRONMENTAL24	🖾 Ita ta
8. SAFETY27	
9. REGULATORY29	
10. STAKEHOLDERS	
11. MANAGEMENT	III STOR
12. EMPLOYMENT	
13. ROUTE	
14. TIMELINE	
15. PROJECT COSTS	
16. DEVELOPMENT PHASE40	the second s
17. PRE-CONSTRUCTION PHASE41	and the second s
18. CONSTRUCTION PHASE42	the second s
19. SYSTEM47	
20. CIVIL WORKS54	
21. ELECTRICAL & MECH WORKS63	H
22. ROLLING STOCK67	APPENDIX
23. UTILITY71	A. Travel Mode Table92 B. Competition Matrix93
24. ENERGY72	c. System Table94
25. RESILIENCY75	B. Regional Table95 E. Environmental Impact Table96
26. CAPACITY76	F. Passenger Fare Table
27. OPERATIONS	H. Similarity to Other Systems
28. INSURANCE84	Employment Table 100
29. RISKS	K. Capacity Table 102



Podway Handbook

A companion guide to proposals for a privately-financed public transit podway — a fleet of automated electric vehicles (pods) for passengers and freight on a local and inter-city micro-guideway providing equitable transportation

High capacity · High speed · Nonstop · 24/7 Sustainable · Zero Wait · Door-to-door · Resilient

transitx.com/transitxhandbook.pdf

2020-06-18 © 2020 Transit X LLC. All rights r

